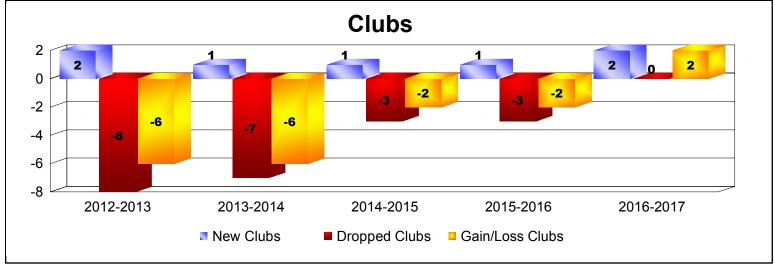
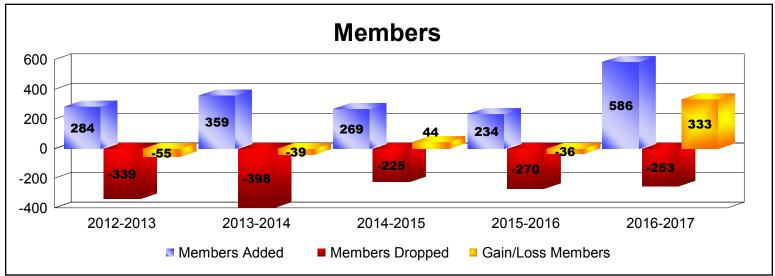
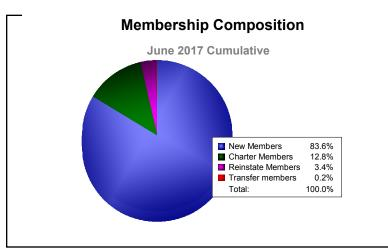
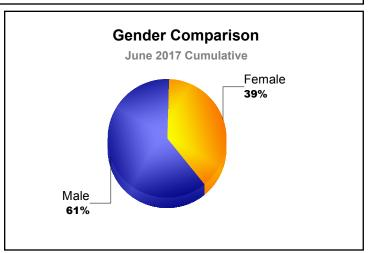
District 413 As of June 2017 Cumulative

Year	New Clubs	Dropped Clubs	Gain/ Loss Clubs	New Members	Charter Members	Reinstate Members	Transfer Members	Total Member Added	Total Members Dropped	Gain/ Loss Members
2012-2013	2	-8	-6	210	42	30	2	284	-339	-55
2013-2014	1	-7	-6	189	50	119	1	359	-398	-39
2014-2015	1	-3	-2	159	60	45	5	269	-225	44
2015-2016	1	-3	-2	164	51	15	4	234	-270	-36
2016-2017	2	0	2	490	75	20	1	586	-253	333
Average	1	-4	-3	242	56	46	3	346	-297	49









MBR0065 Page 1 of 1 7/21/2017 12:50:45PM